

Outdoor Porcelain Pavers Vol.23

Table of Contents

Aspen	4-5
Basalto	6-7
Bluestone	8-9
Chamonix	10-11
Earth	12-13
Icon Travertine	14-15
Lecave	16-17
Lounge	18-19
Luminere	20-21
Millenium	22-23
Opal	24-25
Strond	26-27
Dado	28
Engadina	29
Geode	30
Glam	31
Multistone	32
Rocks	33
Stone Mountain	34
Sovereign	35
Stone	36
Travstone	37
Cobblestone	38-39
Chateaux	40-41
Verve	42-43
Monteverde	44-45
Moody Wood	46-47
Artwood/Time	48-49
Texwood	50-51
Trail 18	52-53
Landmark	54-55
Arte	56
Gent	57
Axis	58
Landstone	59
Brickup Veneer	60-61
Installation Options	62-63
Important Disclaimer:	







 Important Disclaimer:
 IIIQII 10 Quarg

 Sizes listed in this catalog are nominal. Online / Catalog printed colors does not always present product color precisely. Final orders shall be placed from current samples received from Mountain Hardscaping or an Authorized Dealer.





Aspen





Important Disclaimer: Sizes listed in this catalog are nominal. Online / Catalog printed colors does not always present product color precisely. Final orders shall be placed from current samples received from Mountain Hardscaping or an Authorized Dealer.

4 Aspen Collection







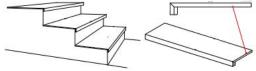
Oxide



Rock Grey



Basalt



"L" Coping Available in 6' lengths for Basalt, Oxide, Rock Grey, and Snow

"L" Coping Available in 4' length for Sand Moon





Snow Not Available in 24"x24", 24"x48" & 40"x40"

³ / ₄ " Thickness	Multi-Size Pallet 12"x24", 24"x24", & 24"x36"	24"x24" (23 ⁵ / ₈ " x 23 ⁵ / ₈ ")	24"x36" (23 ⁵ / ₈ " x 35 ⁷ / ₁₆ ")	24"x48" (23 ⁵ / ₈ " x 47 ¹ / ₄ ")	24"x71" (23 ⁵ / ₈ " x 70 ⁷ / ₈ ")	40"x40" (39 ³ / ₈ " x 39 ³ / ₈ ")
Sqft per pallet	244	248	279	248	255.75	226.04
Pieces per box	-	2	1	1	1	1
Pieces per pallet	-	64	48	32	22	21
Boxes per pallet	-	32	48	32	22	21
Weight per pallet	2213 lbs	2270.76	2464	2222	2259.74	2004
Weight per sqft	9.07	9.15	8.83	8.96	8.84	8.87


Sand Moon

Not Available in 24"x36"

Recommended Joint Size: 3/16"

Aspen Collection 5

Basalto



Important Disclaimer: Sizes listed in this catalog are nominal. Online / Catalog printed colors does not always present product color precisely. Final orders shall be placed from current samples received from Mountain Hardscaping or an Authorized Dealer.

6 Basalto Collection

Basalto







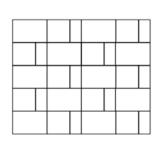
Beige

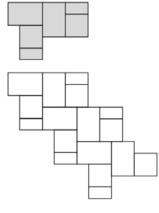
Gray



Pattern Options:







A: 12"x12" - 12 pieces 12"x24" - 36 pieces 24"x24" - 30 pieces

B: 12"x12" - 12 pieces 12"x24" - 36 pieces 24"x24" - 30 pieces

³ / ₄ " Thickness	Multi-Size 12"x12", 12"x24", & 24"x24"
Sqft per pallet	194
Pieces per box	-
Pieces per pallet	-
Boxes per pallet	-
Weight per pallet	2213 lbs
Weight per sqft	11.47

Recommended Joint Size: 3/16"

Bluestone





Important Disclaimer: Sizes listed in this catalog are nominal. Online / Catalog printed colors does not always present product color precisely. Final orders shall be placed from current samples received from Mountain Hardscaping or an Authorized Dealer.

Bluestone



Full Color Cleft




True Blue Thermal

³ / ₄ " Thickness	12" x 12" (11 ³ / ₄ " x 11 ³ / ₄ ")	12" x 24" (11 ³ / ₄ " x 23 ¹ / ₂ ")	24" x 24" (23 ¹ / ₂ " x 23 ¹ / ₂ ")	12" x 48" (11 ³/₄" x 47 ¹/ ₈ ")	24" x 48" (23 ¹ / ₂ " x 47 ¹ / ₈ ")
Sqft per box	4.85	7.75	7.75	15.5	15.5
Sqft per pallet	218.25	310	279	248	248
Pieces per box	5	4	2	4	2
Pieces per pallet	225	160	72	64	32
Boxes per pallet	45	40	36	16	16
Weight per pallet	1910	2673	2421	2256	2182
Weight per sqft	8.53	8.53	8.53	8.53	8.53

Recommended Joint Size: 3/16"

Chamonix





Important Disclaimer: Sizes listed in this catalog are nominal. Online / Catalog printed colors does not always present product color precisely. Final orders shall be placed from current samples received from Mountain Hardscaping or an Authorized Dealer.

10 Chamonix Collection

Chamonix







Dark Gray

Beige

Grey





White

³ / ₄ " Thickness	24" x 24"
Sqft per pallet	256
Pieces per box	2
Pieces per pallet	64
Boxes per pallet	32
Weight per pallet	2277.30
Weight per sqft	8.90

Recommended Joint Size: 3/16"

Chamonix Collection 11

Earth





Important Disclaimer: Sizes listed in this catalog are nominal. Online / Catalog printed colors does not always present product color precisely. Final orders shall be placed from current samples received from Mountain Hardscaping or an Authorized Dealer.

12 Earth Collection

Earth



Cream





Provence Gray

Provence Light Gray

³ / ₄ " Thickness	24" x 40"
Sqft per pallet	320
Pieces per box	1
Pieces per pallet	48
Boxes per pallet	48
Weight per pallet	3040
Weight per sqft	9.5

Recommended Joint Size: 3/16"

Earth Collection 13

Icon Travertine





Important Disclaimer: Sizes listed in this catalog are nominal. Online / Catalog printed colors does not always present product color precisely. Final orders shall be placed from current samples received from Mountain Hardscaping or an Authorized Dealer.

14 Icon Travertine Collection

Icon Travertine





Cappuccino

Cream


Shell

Walnut

³ / ₄ " Thickness	12" x 12" (11 ³/₄" x 11 ³/₄")	12" x 24" (11 ³ / ₄ " x 23 ¹ / ₂ ")	24" x 24" (23 ½" x 23 ½")	24" x 48" (23 ¹ / ₂ " x 47 ¹ / ₈ ")
Sqft per pallet	218.25	310	279	248
Pieces per box	5	4	2	2
Pieces per pallet	225	160	72	32
Boxes per pallet	45	40	36	16
Weight per pallet	1910	2673	2421	2182
Weight per sqft	8.53	8.53	8.53	8.53

Recommended Joint Size: 3/16"







Important Disclaimer: Sizes listed in this catalog are nominal. Online / Catalog printed colors does not always present product color precisely. Final orders shall be placed from current samples received from Mountain Hardscaping or an Authorized Dealer.

16 Lecave Collection

Lecave



Barge



Bruno



Granite





Grigio Not Available in 8" x 8"



Multicolor Not Available in 8" x 8"

³ / ₄ " Thickness	16" x 48"	8" x 8"
Sqft per pallet	256	336
Pieces per box	1	13
Pieces per pallet	48	780
Boxes per pallet	48	60
Weight per pallet	2432	3192
Weight per sqft	9.5	9.5

Recommended Joint Size: 3/16"

Lecave Collection 17

Lounge





Important Disclaimer: Sizes listed in this catalog are nominal. Online / Catalog printed colors does not always present product color precisely. Final orders shall be placed from current samples received from Mountain Hardscaping or an Authorized Dealer.

18 Lounge Collection

Lounge



Earth Not Available in 24"x36", 40"x40"

Pearl

Shadow







³ / ₄ " Thickness	Multi-Size 12"x24", 24"x24", & 24"x36"	24"x36" (23 ⁵ / ₈ " x 35 ⁷ / ₁₆ ")	40"x40" (39 ³ / ₈ " x 39 ³ / ₈ ")
Sqft per pallet	244	279	226.04
Pieces per box	-	1	1
Pieces per pallet	-	48	21
Boxes per pallet	-	48	21
Weight per pallet	2213 lbs	2464	2004
Weight per sqft	9.07	8.83	8.87

Recommended Joint Size: 3/16"

Lounge Collection 19

Luminere






Important Disclaimer: Sizes listed in this catalog are nominal. Online / Catalog printed colors does not always present product color precisely. Final orders shall be placed from current samples received from Mountain Hardscaping or an Authorized Dealer.

20 Luminere Collection

Luminere



Sabbia





Ambra

³ / ₄ " Thickness	Multi-Size Pallet 16" x 24", 16" x 16", 8"x16", & 16"x16"
Sqft per pallet	244
Weight per pallet	2213 lbs
Weight per sqft	9.07

*Sizing: 15 ³/₄" x 23 ⁵/₈", 15 ³/₄" x 15 ³/₄", 7 ⁷/₈" x 15 ³/₄", & 7 ⁷/₈" x 7 ⁷/₈"

Recommended Joint Size: 3/16"

Luminere Collection 21

Millenium





Important Disclaimer: Sizes listed in this catalog are nominal. Online / Catalog printed colors does not always present product color precisely. Final orders shall be placed from current samples received from Mountain Hardscaping or an Authorized Dealer.

22 Millenium Collection

Millenium





Greystone





Cave

Ancient



Ashstone



Hamilton



Bliss

Hudson



Limestone



Malabar



Morningside



Cave



	cave
³ / ₄ " Thickness	20" x 40"
Sqft per pallet	226
Pieces per box	1
Pieces per pallet	42
Boxes per pallet	42
Weight per pallet	2083.37
Weight per sqft	9.22

Recommended Joint Size: 3/16"

Millenium Collection 23

Opal Collection





Important Disclaimer: Sizes listed in this catalog are nominal. Online / Catalog printed colors does not always present product color precisely. Final orders shall be placed from current samples received from Mountain Hardscaping or an Authorized Dealer.

24 Opal Collection

Opal









Quartz White 24" x24"



Quartz Bright White 12" x 48"



Quartz Gray 12" x 48"

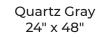


Quartz White 12" x 48"



Quartz Bright White 24" x 48"








Quartz White 24" x 48"

³ / ₄ " Thickness	24" x 24" (23 ¹ / ₂ " x 23 ¹ / ₂ ")	12" x 48" (11 ³/₄" x 47 ¹/ ₈ ")	24" x 48" (23 ¹ / ₂ " x 47 ¹ / ₈ ")
Sqft per pallet	279	248	248
Pieces per box	2	4	2
Pieces per pallet	72	64	32
Boxes per pallet	36	16	16
Weight per pallet	2421	2256	2182
Weight per sqft	8.53	8.53	8.53

Recommended Joint Size: 3/16"

Opal Collection 25

Strond



Important Disclaimer: Sizes listed in this catalog are nominal. Online / Catalog printed colors does not always present product color precisely. Final orders shall be placed from current samples received from Mountain Hardscaping or an Authorized Dealer.

26 Strond Collection

Strond



Cloud

Dolphin

Oat




³ / ₄ " Thickness	40"x40" (39 ³ / ₈ " x 39 ³ / ₈ ")
Sqft per pallet	266
Pieces per box	1
Pieces per pallet	24
Boxes per pallet	24
Weight per pallet	2533
Weight per sqft	9.5

Recommended Joint Size: 3/16"

Strond Collection 27

Dado - 3CM





Antracite

3CM Thickness	18" x 36" x 3cm
Sqft per pallet	144
Pieces per box	1
Boxes per pallet	32
Weight per pallet	1972.8
Weight per sqft	13.7

Recommended Joint Size: 3/16"



Grigio

Important Disclaimer: Sizes listed in this catalog are nominal. Online / Catalog printed colors does not always present product color precisely. Final orders shall be placed from current samples received from Mountain Hardscaping or an Authorized Dealer.

28 Dado Collection

Engadina







Grey

³ / ₄ " Thickness	16"x32"	Multi-Size Pallet 12"x12", 12"x24", 24"x24", 24"x36"
Sqft per pallet	165	180
Pieces per box	1	-
Pieces per pallet	48	-
Boxes per pallet	48	-
Weight per pallet	1567.5	1710
Weight per sqft	9.5	9.5

Recommended Joint Size: 1/8"

Engadina Collection 29

Geode







Crystal White

Sandy Island

³ / ₄ " Thickness	12" × 12" (11 ³ / ₄ " × 11 ³ / ₄ ")	12" x 24" (11 ³ / ₄ " x 23 ¹ / ₂ ")	24" x 24" (23 ¹ / ₂ " x 23 ¹ / ₂ ")
Sqft per pallet	218.25	310	279
Pieces per box	5	4	2
Pieces per pallet	225	160	72
Boxes per pallet	45	40	36
Weight per pallet	1910	2673	2421
Weight per sqft	8.53	8.53	8.53

Recommended Joint Size: 3/16"

30 Geode Collection

Important Disclaimer: Sizes listed in this catalog are nominal. Online / Catalog printed colors does not always present product color precisely. Final orders shall be placed from current samples received from Mountain Hardscaping or an Authorized Dealer.

Glam





Beige



Grigio



Tortora

³ / ₄ " Thickness	32" x 32" (31 ½" x 31 ½")
Sqft per pallet	275.75
Pieces per box	1
Pieces per pallet	40
Boxes per pallet	40
Weight per pallet	2557.36
Weight per sqft	9.28

Recommended Joint Size: 3/16"

Glam Collection 31

Multistone







Desert

32" x 32" (31 ¹/₂" x 31 ¹/₂") $\frac{3}{4}$ Thickness 16" x 32" 24" x 24" (16" x 31 ¹/₂") Sqft per pallet 280 232.50 275.75 2 2 Pieces per box 1 80 60 40 Pieces per pallet Boxes per pallet 40 30 40 Weight per pallet 2598.4 2160.53 2557.36 9.28 9.29 Weight per sqft 9.28

Recommended Joint Size: 3/16"

32 Multistone Collection

Important Disclaimer: Sizes listed in this catalog are nominal. Online / Catalog printed colors does not always present product color precisely. Final orders shall be placed from current samples received from Mountain Hardscaping or an Authorized Dealer.

Hudson

Rocks





Cloud




Laguna

³ / ₄ " Thickness	24" x 24" (23 ¹ / ₂ " x 23 ¹ / ₂ ")
Sqft per pallet	279
Pieces per box	2
Pieces per pallet	72
Boxes per pallet	36
Weight per pallet	2421
Weight per sqft	8.53

Recommended Joint Size: 3/16"

Rocks Collection 33

Stone Mountain



Ardesia

Borgogna



Quartzite

³ / ₄ " Thickness	16" x 32"
Sqft per pallet	170.88
Pieces per box	1
Pieces per pallet	48
Boxes per pallet	48
Weight per pallet	1623.36
Weight per sqft	9.5

Recommended Joint Size: 1/8"

34 Stone Mountain Collection

Important Disclaimer: Sizes listed in this catalog are nominal. Online / Catalog printed colors does not always present product color precisely. Final orders shall be placed from current samples received from Mountain Hardscaping or an Authorized Dealer.

Sovereign





Antracite



Beige

³ / ₄ " Thickness	Multi-Size 12"x24", 24"x24", & 24"x36"	24"x71" (23 ⁵/ ₈ " x 70 ⁷ / ₈ ")
Sqft per pallet	244	255.75
Pieces per box	-	1
Pieces per pallet	-	22
Boxes per pallet	-	22
Weight per pallet	2213 lbs	2259.74
Weight per sqft	9.07	8.84

Recommended Joint Size: 3/16"

Sovereign Collection 35

Stone











Manhattan Grey

Miami White

Moon White

Dark Grey



Light Grey

Important Disclaimer: Sizes listed in this catalog are nominal. Online / Catalog printed colors does not always present product color precisely. Final orders shall be placed from current samples received from Mountain Hardscaping or an Authorized Dealer.

³ / ₄ " Thickness	24" x 24"
Sqft per pallet	288
Pieces per box	2
Pieces per pallet	72
Boxes per pallet	36
Weight per pallet	2736
Weight per sqft	9.5

Recommended Joint Size: 3/16"

36 Stone Collection

Travstone







Beige

Silver

³ / ₄ " Thickness	24" x 24"	12" x 24" Available Only in Beige
Sqft per pallet	192	256
Pieces per box	2	4
Pieces per pallet	48	128
Boxes per pallet	24	32
Weight per pallet	1824	2432
Weight per sqft	9.5	9.5

Recommended Joint Size: 3/16"

Travstone Collection 37

Cobblestone





Important Disclaimer: Sizes listed in this catalog are nominal. Online / Catalog printed colors does not always present product color precisely. Final orders shall be placed from current samples received from Mountain Hardscaping or an Authorized Dealer.

38 Cobblestone Collection

Cobblestone





Bruges



Gent



Namur

³ / ₄ " Thickness	8" x 8"	8" x 12"
Sqft per pallet	285	272
Pieces per box	12	7
Pieces per pallet	648	420
Boxes per pallet	54	60
Weight per pallet	2707.5	2584
Weight per sqft	9.5	9.5

Recommended Joint Size: 3/16"

Cobblestone Collection 39

Chateaux






Important Disclaimer: Sizes listed in this catalog are nominal. Online / Catalog printed colors does not always present product color precisely. Final orders shall be placed from current samples received from Mountain Hardscaping or an Authorized Dealer.

40 Chateaux Collection

Chateaux





Taupe



Antracite



³ / ₄ " Thickness	24" x 36"
Sqft per pallet	270
Pieces per box	1
Pieces per pallet	45
Boxes per pallet	45
Weight per pallet	2565
Weight per sqft	9.5

Recommended Joint Size: 3/16"

Chateaux Collection 41

Verve



Important Disclaimer: Sizes listed in this catalog are nominal. Online / Catalog printed colors does not always present product color precisely. Final orders shall be placed from current samples received from Mountain Hardscaping or an Authorized Dealer.

42 Verve Collection

Verve







Earth

Multicolor

Sand






White


³ / ₄ " Thickness	24" x 24"
Sqft per pallet	288
Pieces per box	2
Pieces per pallet	72
Boxes per pallet	36
Weight per pallet	2736
Weight per sqft	9.5

Recommended Joint Size: 3/16"

Verve Collection 43

Monteverde






Important Disclaimer: Sizes listed in this catalog are nominal. Online / Catalog printed colors does not always present product color precisely. Final orders shall be placed from current samples received from Mountain Hardscaping or an Authorized Dealer.

44 Monteverde Collection

Monteverde





Beige



Grey



Brown

³ / ₄ " Thickness	16" x 48"
Sqft per pallet	288
Pieces per box	1
Pieces per pallet	54
Boxes per pallet	54
Weight per pallet	2736
Weight per sqft	9.5

Recommended Joint Size: 1/8"

Monteverde Collection 45

Moody Wood





Important Disclaimer: Sizes listed in this catalog are nominal. Online / Catalog printed colors does not always present product color precisely. Final orders shall be placed from current samples received from Mountain Hardscaping or an Authorized Dealer.

46 Moody Wood Collection





Grey



Honey




White


³ / ₄ " Thickness	12" x 48"
Sqft per pallet	256
Pieces per box	4
Pieces per pallet	64
Boxes per pallet	16
Weight per pallet	2432
Weight per sqft	9.5

Recommended Joint Size: 3/16"

Moody Wood Collection 47



Artwood/Time



Important Disclaimer: Sizes listed in this catalog are nominal. Online / Catalog printed colors does not always present product color precisely. Final orders shall be placed from current samples received from Mountain Hardscaping or an Authorized Dealer.

48 Artwood/Time Collection

Artwood/Time



Artwood Wenge



Time Grey





Time Silver



Time Stonewash

³ / ₄ " Thickness	16" x 48" (15 ³/₄" x 47 ¹/₄")
Sqft per pallet	248
Pieces per box	1
Pieces per pallet	48
Boxes per pallet	48
Weight per pallet	2253.12
Weight per sqft	9.04

Recommended Joint Size: 3/16"

Artwood/Time Collection 49

Texwood





Important Disclaimer: Sizes listed in this catalog are nominal. Online / Catalog printed colors does not always present product color precisely. Final orders shall be placed from current samples received from Mountain Hardscaping or an Authorized Dealer.

50 Texwood Collection



Brown



Grey





lvory



Timberwood Ipe


³ / ₄ " Thickness	24" x 24" (23 ¹ / ₂ " x 23 ¹ / ₂ ")
Sqft per pallet	279
Pieces per box	2
Pieces per pallet	72
Boxes per pallet	36
Weight per pallet	2421
Weight per sqft	8.53

Recommended Joint Size: 3/16"



Texwood Collection 51

Trail 18



Important Disclaimer: Sizes listed in this catalog are nominal. Online / Catalog printed colors does not always present product color precisely. Final orders shall be placed from current samples received from Mountain Hardscaping or an Authorized Dealer.

52 Trail 18 Collection

Trail 18









Quargri

Quarbia

Porfmix

Piasgre





³ / ₄ " Thickness	8" x 8"	8" x 12"	14" x 16.5"	11.6" x 14.8"
Sqft per pallet	320	320	89.83	200
Pieces per box	20	10	4	4
Pieces per pallet	720	480	56	168
Boxes per pallet	36	48	14	42
Weight per pallet	3040	3040	848.64	1902.7
Weight per sqft	9.5	9.5	9.5	9.5

Recommended Joint Size: 3/16"

Trail 18 Collection 53

Landmark





Important Disclaimer: Sizes listed in this catalog are nominal. Online / Catalog printed colors does not always present product color precisely. Final orders shall be placed from current samples received from Mountain Hardscaping or an Authorized Dealer.

54 Landmark Collection

Landmark



Absolute



Freedom White



Modern Gray



Thermal Blue Select



Blue Select



Bluestone Full Color



Cosmos



Limestone

Natural Ivory


Silver Travertine CC



Star Gray



Simply Grey



Wood Walnut



Source Beige



Vintage

³ / ₄ " Thickness	Multi-Size 12"x24", 24"x24", & 24"x36"	12" x 24"	24" x 24"	24" x 36"	24" x 48"	18" x 36"
Sqft per pallet	244	256	240	216	256	243
Pieces per box	-	4	2	2	1	2
Pieces per pallet	-	128	60	36	32	54
Boxes per pallet	-	32	30	18	32	27
Weight per pallet		2432	2280	2052	2432	2308.5
Weight per sqft	9.5	9.5	9.5	9.5	9.5	9.5

Recommended Joint Size: 3/16"

Arte







Cloud

³ / ₄ " Thickness	40"x40" (39 ³ / ₈ " x 39 ³ / ₈ ")
Sqft per pallet	266
Pieces per box	1
Pieces per pallet	24
Boxes per pallet	24
Weight per pallet	2533
Weight per sqft	9.5

Recommended Joint Size: 3/16"

56 Arte Collection





Mocha

Important Disclaimer: Sizes listed in this catalog are nominal. Online / Catalog printed colors does not always present product color precisely. Final orders shall be placed from current samples received from Mountain Hardscaping or an Authorized Dealer.

Gent





Silver

White

³ / ₄ " Thickness	40"x40" (39 ³ / ₈ " x 39 ³ / ₈ ")
Sqft per pallet	266
Pieces per box	1
Pieces per pallet	24
Boxes per pallet	24
Weight per pallet	2533
Weight per sqft	9.5

Recommended Joint Size: 3/16"

Gent Collection 57

Axis





Grey

³ / ₄ " Thickness	40"x40" (39 ³ / ₈ " x 39 ³ / ₈ ")
Sqft per pallet	266
Pieces per box	1
Pieces per pallet	24
Boxes per pallet	24
Weight per pallet	2533
Weight per sqft	9.5

Recommended Joint Size: 3/16"

58 Axis Collection

White

Important Disclaimer: Sizes listed in this catalog are nominal. Online / Catalog printed colors does not always present product color precisely. Final orders shall be placed from current samples received from Mountain Hardscaping or an Authorized Dealer.

Landstone







Gravel Not Available in 24"x48"

Raw White Not Available in 40"x40"

³ / ₄ " Thickness	24"x48" (23 ⁵ / ₈ " x 47 ¹ / ₄ ")	40"x40" (39 ³ / ₈ " x 39 ³ / ₈ ")
Sqft per pallet	248	226.04
Pieces per box	1	1
Pieces per pallet	32	21
Boxes per pallet	32	21
Weight per pallet	2222	2004
Weight per sqft	8.96	8.87


Recommended Joint Size: 3/16"

Landstone Collection 59

Taupe Not Available in 24"x48"

BrickUp Veneer





Important Disclaimer: Sizes listed in this catalog are nominal. Online / Catalog printed colors does not always present product color precisely. Final orders shall be placed from current samples received from Mountain Hardscaping or an Authorized Dealer.

60 BrickUp Collection

BrickUp Veneer



Breccia Grigio




Ocean Beige



Breccia Rock Mix

Ocean Mix Quartzite



Ocean Grey



Ocean Ardesia





Ocean Travertino Mix

	7" x 16" 6 ⁵ / ₁₆ " x 15 ³ / ₄ "
Sqft per box	10.33
Sqft per pallet	620
Pieces per box	15
Boxes per pallet	60
Weight per pallet	3840
Weight per sqft	6.20

Installation Options

INSTALLATION OVER A CONCRETE SLAB



<u>Preparation</u>: Prepare a compact layer of gravel and hard core at least 4 inches deep (loose stone foundation) and cast a layer of concrete with a suitable thickness (usually about 6-8 inches) on top. If water proofing is required, a layer of bitumen membrane can be added, with a polyethylene separator sheathing on top.

<u>Substrate:</u> Create a substrate of 2-4 inches with a rebar mesh about halfway through its depth. Ensure a suitable pitch (about 2%). Comply strictly with curing and stabilisation times.

Installation: Glue the slabs in place, coating both the back of the slab and the substrate. Use a highperformance outdoor adhesive specifically for porcelain stoneware and follow the producer's instructions. Provide expansion joints as required by the specific context.

<u>Joints</u>: Create joints of at least 1/4 inch with the aid of suitable spacers. The joint filler must be a specific product for outdoor use, applied in accordance with the producer's instructions. Clean after installation with a specific cleaner to remove all traces of adhesive and grout.

INSTALLATION ON GRASS AREAS



<u>Preparation:</u> Try out the arrangement of the slabs on the grass to find the best layout. Cut the ground around the edge of each slab with the aid of a spade. Remove the slabs and dig out soil to a depth of about 2.5 inches in the installation position of each one.

<u>Substrate:</u> Add a layer of fine gravel in the hole made for each slab to provide a level, firm substrate. Ensure a suitable pitch (about 2%)

<u>Installation</u>: Put the slabs in place, making sure that the top face is level with or slightly below the surface of the ground.

<u>Joints:</u> If necessary, compact the ground around the edges of the slabs with a rubber hammer.

INSTALLATION ON GRAVEL



<u>Preparation:</u> If laying on soil, dig out to a depth of 4-8 inches; if the paving adjoins grass or any other uncompacted surface, a visible or concealed containing kerb (in stone, metal or PVC) should be used.Level and compact the surface with sand or soil. A geotextile layer will separate the substrate from the soil and prevent the growth of weeds.

<u>Substrate:</u> Lay a level of fine gravel (particle size 12-16 inches) about 4 inches deep (a deeper layer means better drainage). Level with a straightedge and compact thoroughly, with a mechanical compactor if necessary. When installing on gravel over a waterproofed screed, a thinner layer of gravel is sufficient.

Installation: Arrange the slabs in accordance with the chosen layout; if they are installed close together the specific spacers can be used, always leaving a joint of at least 1/4 inch. A white rubber hammer can be used for any adjustments. Joints: Joints of should be filled with a polymer sand filler, specifically for installations of this kind, which is compact but still allows drainage. Otherwise, leave the gaps empty or fill them with washed sand. When slabs are installed with very large gaps, these should be filled with gravel of suitable particle size.

Important Disclaimer: Sizes listed in this catalog are nominal. Online / Catalog printed colors does not always present product color precisely. Final orders shall be placed from current samples received from Mountain Hardscaping or an Authorized Dealer.

62 Installation Options

Installation Options

INSTALLATION ON SAND



<u>Preparation:</u> Level the zone for paving with the aid of a straightedge. <u>Substrate:</u> A layer of sand at least 2-4 inches deep is recommended. Ensure a suitable pitch (about 2%)

<u>Installation:</u> Position the slabs with the aid of spacers or a bar so that the joints are perfectly aligned, and level the surface with the aid of a straightedge. A white rubber hammer can be used for any adjustments.

Joints: Fill the gaps between slabs with sand to prevent the risk of tripping.

INSTALLATION ON RAISED PEDESTAL SYSTEMS



Preparation: For assessments on the type of pedestal (fixed, self-levelling) and the height of the top surface, advice from an expert and/or the pedestal supplier is essential. When calculating the number of pedestals and any edge finishing accessories, bear in mind any offcuts and the size of the area for paving in relation to the installation module.

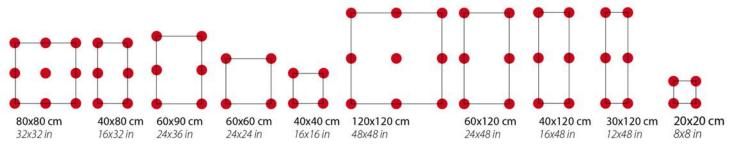
<u>Substrate</u>: The substrate must be appropriately waterproofed and have a suitable pitch (1.5-2%) and systems for water drainage. The surface must have the strength required to support the concentrated load applied by the pedestals.

<u>Installation</u>: Position the pedestals in accordance with the optimal installation grid, taking care to adapt the module to the area for paving and avoid perimeter offcuts of less than 4 inches.

<u>Joints:</u> Pedestals should be arranged with the aid of a spacer which leaves a joint of 1/4 inch between tiles. The open gap created allows rainwater to drain into the cavity underneath.

<u>Caution</u>: risk of breakage. In the event of a heavy item falling on a slab resting on pedestals, the concentrated impact of the object falling from some height could cause it to break, with a potential risk for anyone in the vicinity. The table on page 119 suggests some appropriate precautions, the specific suitability of which must be assessed by a qualified professional in relation to the context and local regulations. Caution: risk of lifting. When outdoor patio coverings and pavings are installed without glue or fasteners, strong winds may lift and move the slabs, with the risk of personal injury or damage to property. Mountain Hardscaping urges customers to check the installation method, specific weather conditions and local regulations with a qualified professional and adopt solutions which avoid all risks.

For a correct installation, for non-vehicular usage, place the pedestals as follows:



Scan QR Codes below to download literature on products you may need to complete the job!







Polymeric Sand

Profilitec Raised Pedestal systems

Dakota Pedestal Systems

Installation Options 63



AUTHORIZED DEALER:

Front Cover: Travstone Collection in Silver Back Cover: Moody Wood Collection in Honey

